NORTH HAVEN DEVELOPMENT OPPORTUNITY 405 WASHINGTON AVE | NORTH HAVEN, CT 06473

AREA TENANTS





FOR SALE OR LEASE: 7.21 ACRES OR 1 PAD SITE AVAILABLE



FOR MORE INFORMATION CONTACT:

DAN ZELSON 203.227.2922 Dan@CharterRealty.com

PROPERTY INFORMATION

- FOR SALE OR LEASE: 7.21 ACRES OR PAD SITE AVAILABLE

- Located on a major retail corridor for the area.
- ±381 SF frontage on Route 5.
- Adjacent to Amazon's new fulfillment center.
- I-91 Access Exit 12 or 13.
- Traffic light access.
- Traffic Count: Washington Ave : 19,423 vehicles per day

SPACE DETAILS

- Available 7.21 Acres or Pad Sites and Build to Suit upto 45,000 SF

- Available Retail Space: 2,460 SF - 33,660 SF

AREA DEMOGRAPHICS

2023 DEMOGRAPHICS	3 MILE	5 MILE	7 MILE
POPULATION	33,772	94,115	183,871
MEDIAN HH INC	\$103,235	\$105,722	\$99,289
AVERAGE HH INC	\$131,630	\$136,069	\$127,585



www.CharterRealty.com

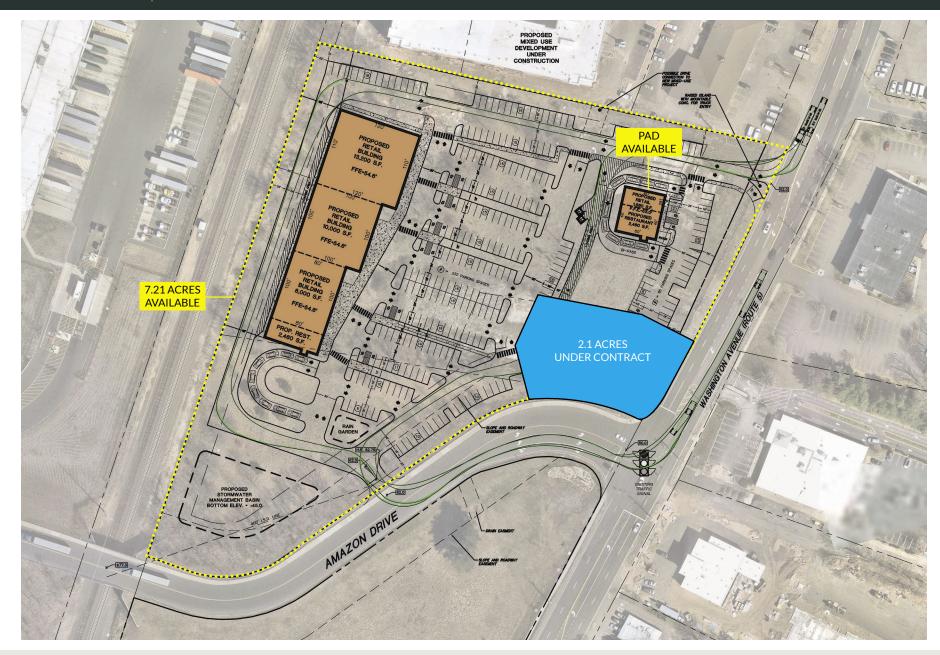
405 WASHINGTON AVE | NORTH HAVEN, CT 06473





CHARTER REALTY

405 WASHINGTON AVE | NORTH HAVEN, CT 06473





CHARTER REALTY

405 WASHINGTON AVE | NORTH HAVEN, CT 06473

TRADE AREA DEMOGRAPHICS

<u>1 MILE RADIUS:</u>



Total Population: **3,773** Households: **1,568** Daytime Population: **4,682** Median Age: **51.6**

<u>3 MILE RADIUS:</u>



Total Population: **33,134** Households: **12,596** Daytime Population: **28,456** Median Age: **44.7**



Average Household Income: **\$133,050** Median Household Income: **\$102,052**

Average Household Income: \$105,046

Median Household Income: \$94,088

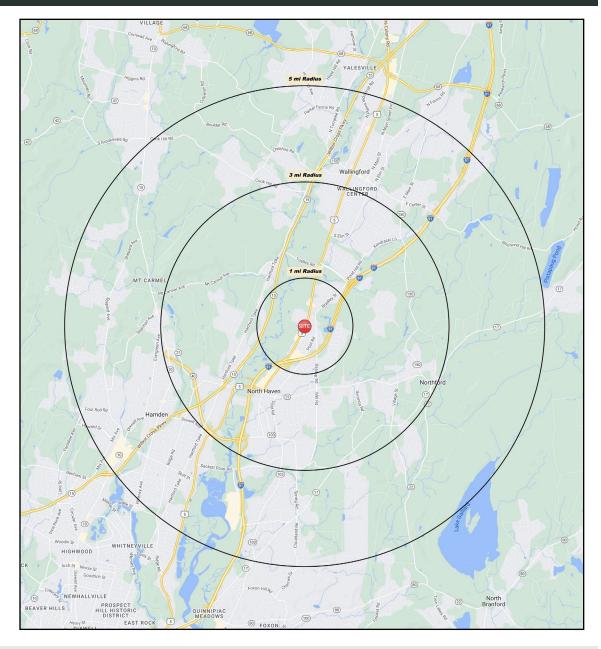
5 MILE RADIUS:



Total Population: **93,641** Households: **37,567** Daytime Population: **78,866** Median Age: **43.8**



Average Household Income: **\$136,178** Median Household Income: **\$105,826**

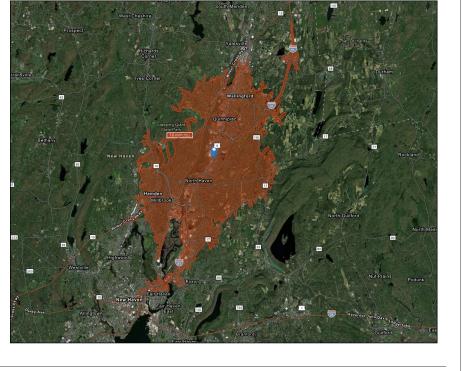




CHARTER REALTY

405 WASHINGTON AVE | NORTH HAVEN, CT 06473

10 MINUTE DRIVE TIME



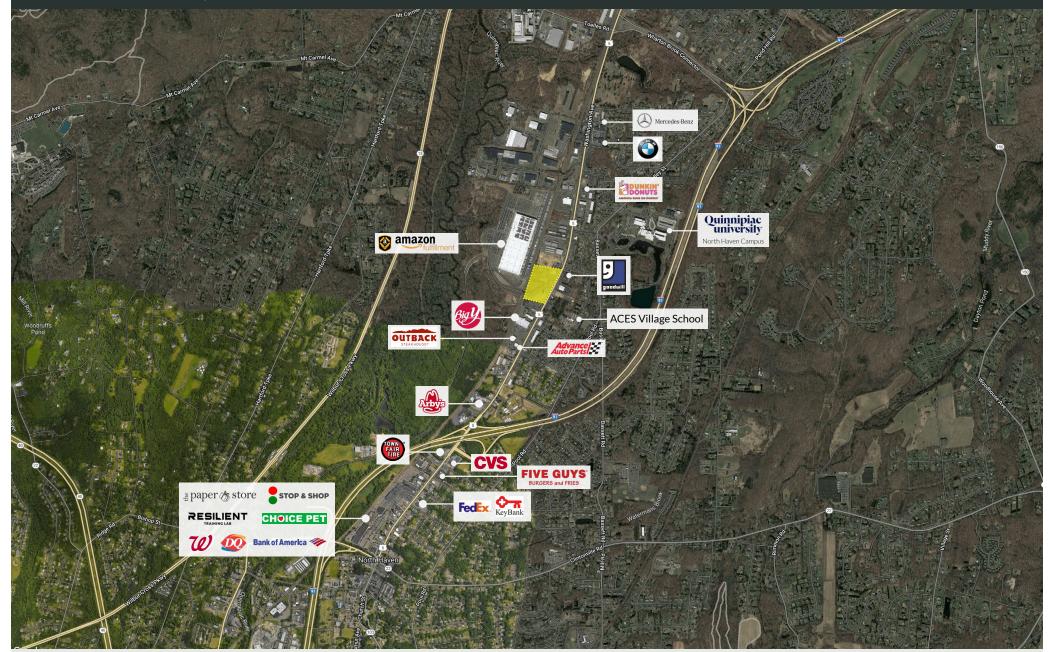
TOTAL RETAIL SALES	EDUCATION	OWNER OCCUPIED HOME VALUE	Household Types Married couples, some with children, but most without.		Household Types Older married-couple families, more w/o children under 18, but many w/ children over 18. years	Married couple no children or s	Household Types Married couples, primarily with no children or single households.	
Includes F&B	Bachelor's Degree or Higher	Average	Typical Housing Single Family		Typical Housing Single Family	Typical Housing Single Family		
••• ¶ # ₽			ANNUAL HOUSEHOLD SPENDING					
			\$4,054	\$2,439	9 \$7,494	\$284	\$7,978	
\$680,354,589	44%	\$360,191	Eating Out	Apparel & Services		Computer & Hardware	Health Care	

KEY FACTS 43.8 63,427 Population Median Age \$87,266 74,075 Median Household Income **Daytime Population TAPESTRY SEGMENTS Comfortable Empty Nesters** Pleasantville In Style 3,516 Households 3.175 Households 2,485 Households Socioeconomic Traits Socioeconomic Traits Socioeconomic Traits Nearly half of all householders 66% college educated. Higher The population is slightly older aged 55 or older. Average labor labor force participation rate. and already planning for their retirement. Higher labor force force participation at 61%. Many professionals in finance, Residents are professionals information/technology, participation rate is at 67% with working in government, health education, or management. proportionately more care, or manufacturing. two-worker households



\$

405 WASHINGTON AVE | NORTH HAVEN, CT 06473





CHARTER REALTY

405 WASHINGTON AVE | NORTH HAVEN, CT 06473





CHARTER REALTY